

# MINISTRY OF EDUCATION PRIMARY ENGAGEMENT PROGRAMME

GRADE ONE WORKSHEET SUBJECT: LITERACY LESSON: 2 WEEK 10

iX_1	1 ` 1
+	#} <i>`````</i> ********************************
-! XC !!	171.7.1.1.1.1.1.1.1.1.1.1.1.1.1.1.1.1.1

#### **PHONICS**

TOPIC: Word Families -un

**FACT/TIP**: Word families are groups of words that have something in common. Word families usually have the same end sound.

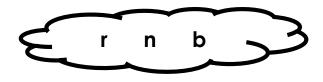
PRACTICE EXAMPLE: Words ending with -un


Say /u//n/ as in sun, fun, run
My 'un' home



## ON YOUR OWN

Choose the correct letter to spell the -un word.





## **READING**

## Read the story.

The children go for a **run**. They have **fun** in the **sun**. I like to drink milk when I eat my bun.

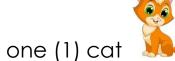
#### GRAMMAR

**TOPIC: Singular and Plural** 

FACT/TIPS: Singular and plural are used when counting nouns.

Singular tells that there is only Plural tells that there is more one (1) of the noun.

than one of the noun.



three (3) cats




• Some nouns are made plural by adding 's' to the end of the word.

E.g. cat - cats

hat - hats

# Form the plural of the nouns by adding –s.



### **COMPREHENSION**

**TOPIC: LIKENESSES & DIFFERENCES** 

**FACTS/TIPS**: Things around us are alike and different in many ways.

**PRACTICE EXAMPLES:** Look at the pictures. Circle the two





## ON YOUR OWN

Look at the picture on the left. Circle the picture/s on the right that are the same.

